
EFYS Curriculum : Autumn 1: Journey's

Key Books this term: Class Author; Eric Litwin



Pete the Cat - Rocking in my school Shoes This book is all about Pete and his fun day at school. Key vocabulary: school, community, classroom, corridor, dinner hall, library, playground.

Possible experiences:

Tour of the school, creating a photo montage of our school, rules and routines, (5 main classroom rules), learning about the roles of important people in our school.

Songs / Rhymes



In every house and on every street! The Whale Song

Whales

Song

This book will help vs to learn all about different communities. The children will be talking about their families and learning about our local community. Vocabulary: family, mum, dad, brother, sister, grandad, grandma.

Possible experiences:

We will be talking about our families, who is special to us, sharing our 'All about me' bags, drawing pictures of our families and learning to draw a self portrait, bringing in a family photo. We will also begin talking about how we have changed, "When I was a baby".








Houses and Homes around the World

The Three Little Pigs We will be talking about the houses that we live in, exploring houses in our local community and comparing those to houses around the world. Vocabulary: house, flat, bungalow, terraced house, window, door, roof, chimney, garden, fence, wall.

Possible experiences:

Learning about our local community, where we live, the houses we live in, comparing our houses to those around the world. Retelling The Three Little Pigs, investigating building materials, introducing our work bench, building a house.





How can you learn at home?

Encourage independence -

Teach your child how to get dressed independently, including putting on their own coat and shoes.

Our Family -

Can you name the members of your family? Can you talk about the things you like to do as a family? Create a picture of your family/ make a family tree. What special events have you shared together as a family?

Find a photograph of your family and bring it to school to share with your class.

Please remember to bring in your 'All about me' bag.

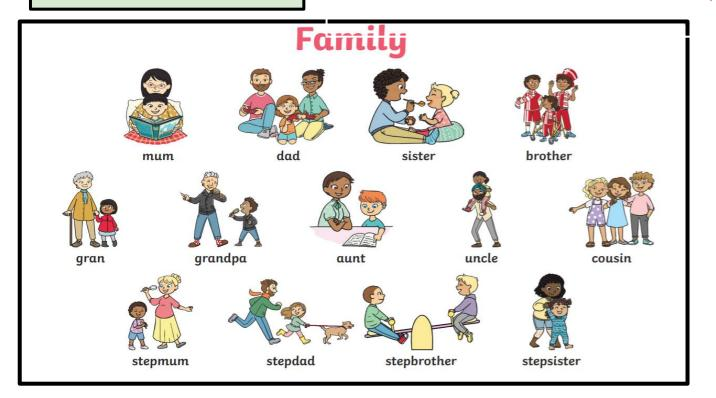
Singing/Rhymes

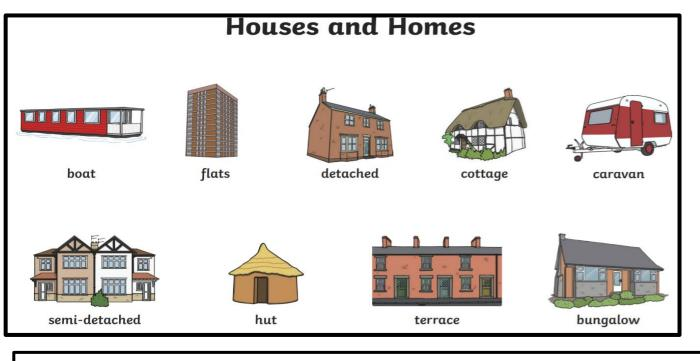
Practise singing nursery rhymes.

"Now that I am older I can..."

Key Vocabulary:

Music: Pulse : the regular heartbeat of a piece. I can keep a steady pulse with some accuracy. I can imitate movements in response to music.






Religious Education: Creation

Be able to re-call parts of the story using pictures and captions. Paint our interpretations of God given creations. Recognise gifts they have which are God given.



Physical Development: Gross and Fine motor Skill

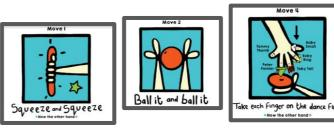
Squiggle Wiggle: Gross and fine motor movement using wavy lines, zig zag lines and arches.

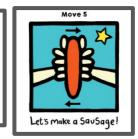




~~~~~ ~~~~~ ~~~~~ ~~~~~

push the dough and also rolling a sausage shape.





#### Physical Development - Spatial awareness / Funky Feet

We will be playing listening and attention games PE that will involve the children negotiating the space around them, carefully changing direction etc. Further develop the skills they need to manage the school day successfully: lining up and queving, mealtimes, personal hygiene.

## Expressive Arts and Design: Art /D&T

Painting and drawing focus: using colours for a purpose and specific tools for using lines and circles to represent shapes and objects. \

We will be choosing colours for a purpose when we are learning how to draw a self portrait and painting our beautiful world that God created.

Tool bench / area learning how to small 'Tap Tap' boards and small hammers to tap pins into a cork board to make a picture using wooden shapes.

Maths: Number and Place Value. Numbers to 5 Subitising: is the rapid, accurate, and confident judgments of numbers performed for small numbers of items. Comparing groups within 5 - using amounts up to 5 we will be comparing different numerical representations. Comparing quantities of identical Objects / non identical objects



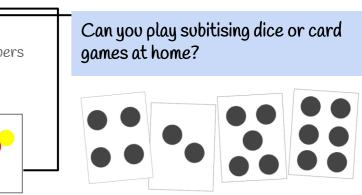
#### Literacy: Reading

Recapping concepts of print Read Write Inc: hearing initial sounds, oral blend



L**iteracy: Writing:** We will be working on pencil grip, ensuring correct formation of letters in our name and giving meaning to our marks and symbols.





Oral blending - this is when you blend the sounds together to say the word (cat). We use a blending arm motion from left to right to help blend the sounds together.



## Tripod pencil grip